


A Concentrate of Technique thanks to 40 Years of Experience! 9 ranges, 6 pump systems, 62 models and over 900 options



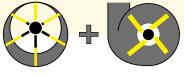
Pump Systems

To choose the right slurry tanker, it is first and foremost **essential to choose the right type of pump**. JOSKIN offers several systems for different uses and conditions.



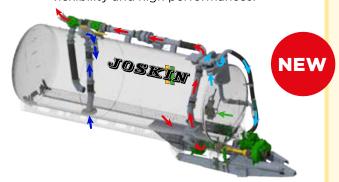


Suitable for many pumping situations
 Available on all JOSKIN slurry tankers



VACU-STORM

The Vacu-Storm system combines the effects of a vacuum pump on the suction side and a centrifugal pump (Storm) on the discharge side. It is an ideal solution for users looking for flexibility and high performances.



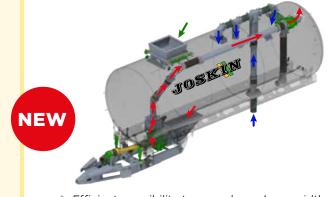
> Efficient: possibility to spread over large widths
 > Easy and low-cost maintenance
 > High and constant slurry flow
 > Flexible: suitable for all pumping situations
 > Storm pressure: ideally 2.2 bar
 Available on Volumetra, X-Trem2 and Euroliner

www.joskin.com



CENTRIFUGAL PUMP (STORM)

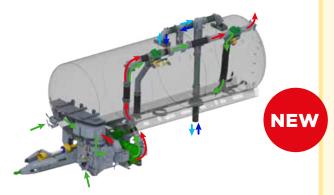
The Storm system propels the slurry out of the pump by the centrifugal force created by the rotation of a screw inside an eccentric pump body. This system allows higher flow rates to be achieved.



> Efficient: possibility to spread over large widths
 > Limited wear and low maintenance costs
 > Good distribution over a wide working width
 > Pressure: ideally 2.2 bar
 Available on Modulo2, Volumetra and Euroliner



This system uses the mechanical action of 2 lobe rotors whose rotation creates a vacuum on the suction side to draw the slurry into the pump body. The pump does not take much place even if it has a high capacity, and can be used to transfer slurry.



 > High suction/discharge flow
 > Possibility to suck up thick slurry
 > High suction depths possible
 > Pressure: ideally 2 bar (max. 6 bar)
 Available on Volumetra, Tetrax2, Cobra2, X-Trem2, Euroliner and Tetraliner



GARDA/JULIA

The Garda/Julia system with mechanical drive combines 2 pumps: centrifugal and vacuum. The centrifugal force can be increased to 6 bar for watering and spreading in mountainous areas.

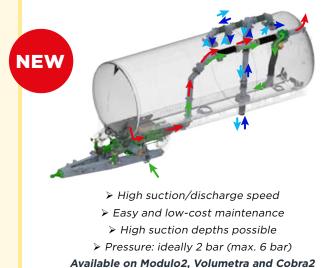


Versatile (centrifugal or vacuum pump)
 Low maintenance costs
 Ideal for irrigation works
 Ideal for steep areas with difficult access
 Centrifugal pressure: max. 6 bar


Available on Alpina2, Modulo2 and Volumetra

SPIRAL PUMP

The spiral pump uses the mechanical action of an eccentric screw to suck in and discharge the slurry. This pump can suck and discharge thick slurry, even through long pipes, as well as carry out transfers from one pit to another.







Filling Arms Ø 200 or 250 mm

For added convenience, JOSKIN slurry tankers* can be fitted with an optional filling arm. This equipment is a **particularly interesting time-saver**: you can now fill your tanker while still in your tractor!

*Except Alpina2.

MORE INFORMATION





The self-supporting arm on the tractor front linkage means **less manoeuvres**, and the arm can remain unfolded for refilling purposes. In addition to this considerable time saving, the best asset of this system is undoubtedly the **visibility**, thanks to its offset to the right and its scissor-like folding system in front of the tractor's front wheels.

- Possibility to equip slurry tankers without filling arm with a wide boom
- Good visibility on the arm

Self-Supporting Arm on Tractor Front Linkage: the Best Visibility

> Minimal space requirement thanks to the double-folding design





Left and Right 8" (200 mm) Front JUMBO: the Most Economical Choice

The JUMBO is a reasonable investment for **avoiding the need to couple hoses**, especially when a heavy \emptyset 200 mm hose is involved.

- Reversible front arm for pumping on the left- or righthand side
- Sucking slurry via a funnel connected to the storage tank or placed on the ground
- Control via sequential block
- > Hydraulic filter for a longer life of the hydraulic system
- Easy, safe and automatic arm



Articulated Filling Arm: the Most Versatile Choice

JOSKIN offers **a standardised, articulated filling arm** that can be fitted with numerous options to adapt to different types of pits.

- Self-supporting or built-in version
- > 200 mm (8") or 250 mm (10") diameter
- Straight or angled arm, with or without turbo or equipped with a hydraulic extension
- Longer service life thanks to rigid hydraulic lines





Dorsal Boom with Front Pivot Point: the Most Efficient Choice





The advantage of the front-mounted dorsal boom is that it provides an **excellent visibility** to the driver when operating it. It can reach a maximal lifting angle when pumping from an off-ground container or tank, and a maximal diving angle when pumping from an underground pit.

- > 340° swivel with safety switch
- > Manual storage, or automatic with Isobus as an option
- > Compatibility with all spreading implements
- 2 boom lengths with different equipment options: telescopic devices, turbo-filler, suction on funnel, etc.







TRU CHETTER!

Up to - € 7,628 NET

Offer valid until 31.01.2025.

Tank always galvanised inside and outside for a long-lasting protection against corrosion + possibility of painting over the galvanisation

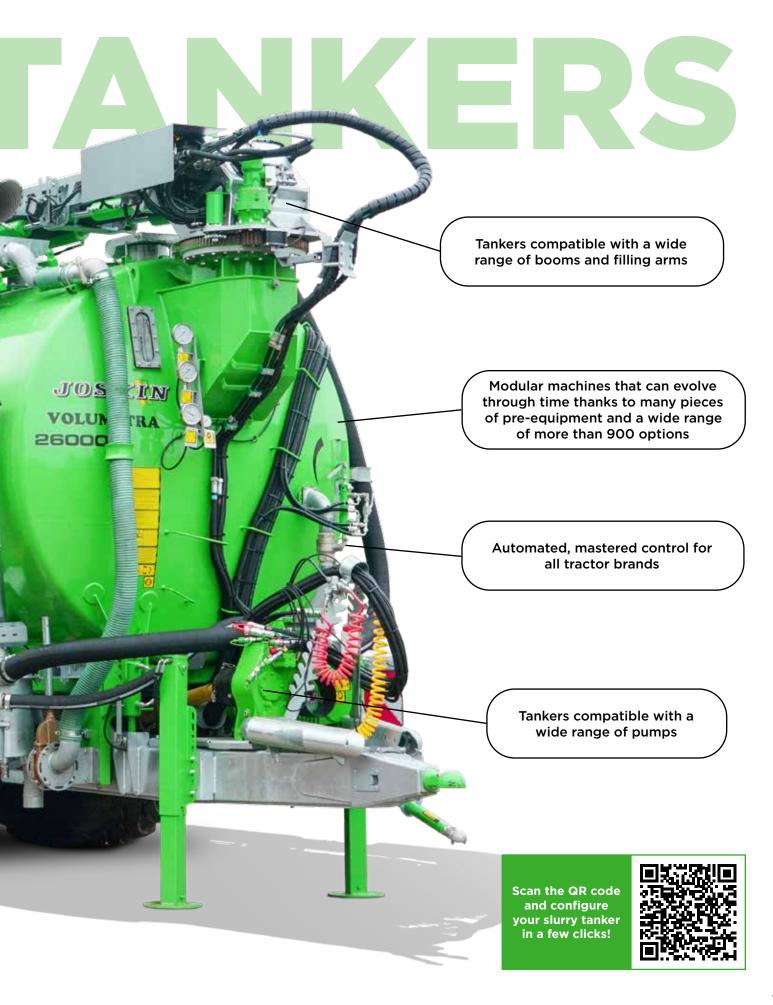
Pre-equipment for spreading implements and rear linkage (category 2)

JOSI

Wide choice of wheels

Air compressor for tyre inflation system

JOSI





Wide Range of Slurry Tankers

With **40 years of experience** and over **40,000 tankers sold** to this day, JOSKIN has a widely recognised technical expertise on the international level. From the simplest to the most technological one, our slurry tankers meet the highest requirements in terms of standards, reliability, sturdiness, safety and after-sales service with an individualised spare parts book, making your JOSKIN machine a sure bet on the international market.

Self-Supporting Chassis

A large part of our range is based on a **self-supporting structure** (chassis A welded B to the tank G along its entire length).

- Evenly distributed tensile stresses
- ➢ Reduced overall weight
- Better manoeuvrability
- Lower centre of gravity = better traction and safety on uneven ground






Alpina2 (4 models)

Ideal for mountainous regions Capacity: 6,031 to 8,043 I Single axle (lowered) Pumps:



Modulo2 (17 models)

"Infinitely" adaptable tanker Capacity: 2,529 to 20,185 l Single or double axle





www.joskin.com





Independent Chassis





www.joskin.com





JOSKIN Advantages

Long-Term Guaranteed Follow-Up and Quality



Expertise in **research and development**



Expertise in production automation



Expertise in surface treatment (galvanising and painting) for a quality assurance IT expertise for an easy, ongoing follow-up with our dealers



Expertise in spare parts with an **individualised spare parts book** generated automatically and digitally on MyJOSKIN using the chassis number (ensuring the long-term financial value of all JOSKIN machines)



Expertise in after-sales service with a 3-year warranty and a permanent stock of spare parts



🙆 <table-cell-rows> 🖸 🕑 www.joskin.com

Rue de Wergifosse, 39 - 4630 Soumagne (Belgium) E-mail: info@joskin.com • Tel.: +32 (0)4 377 35 45

Scan the QR code to find out more about JOSKIN and discover the full range!

